

Project Name	Customer Name	
Quote Number	Date	
Customization		

Standard Features

Type One-piece roll-in type shower stall. Avai-

lable in left or right hand configuration.

Color White

Exterior Dimensions 44-1/4"W x 52"D x 84"H

Materials Gel coat and fiberglass composite

Approximate Weight 165 lbs

Certifications and Accessibility Code Compliance











Universal Plumbing Code

CSA B45.5-11 / IAPMO Z124-2017

California Title 24

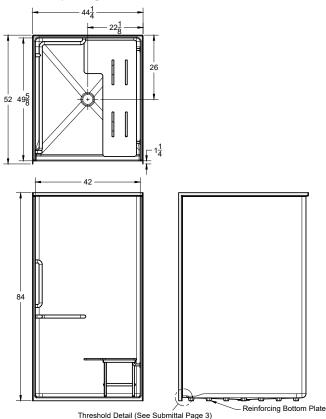
HUD / FHA

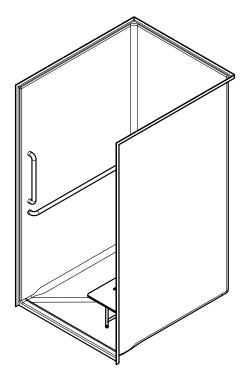
Warranty

30 Year Limited

Reinforcement

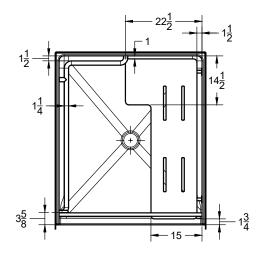
Fully reinforced with EverFab's unique composite core material which allows for factory or field installation of California Title 24 compliant grab bars and seat

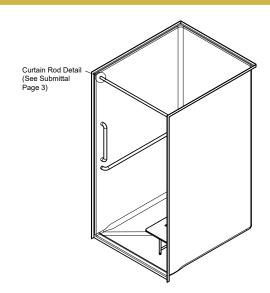


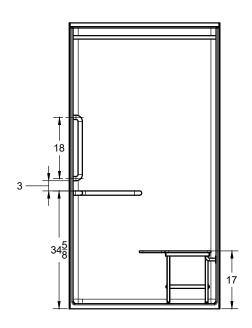





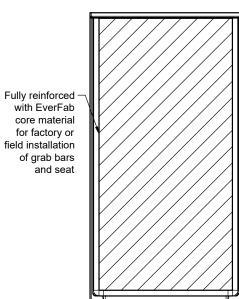
ADA Accessory Dimensions







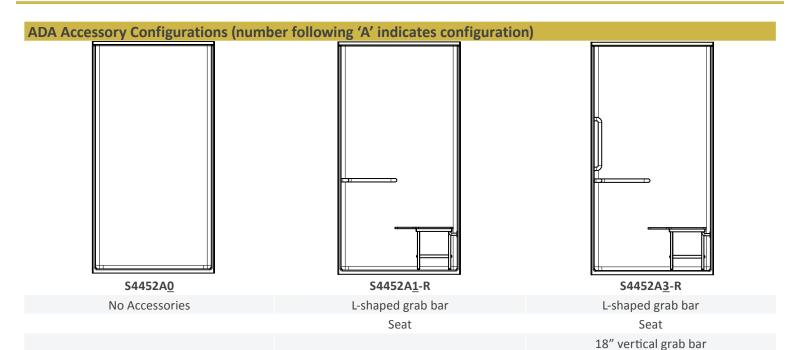




Architectural Specifications

A. Shower Stall:

- 1. Model: No. S4452A-L/R
- 2. Description: One-piece California Title 24 compliant roll-in shower stall with reinforcing bottom plate, slip-resistant floor, and inorganic composite reinforcement for placement of grab bars and seat
- 3. Exterior dimensions: 44-1/4 inches wide x 52 inches deep x 84 inches high
- 4. Rough-in: +1/8" -0" nominal dimensions
- 5. Threshold: [Standard] [Low Profile] Threshold Detail
- 6. Accessibility Accessories: [A0] [A1] [A3] [Custom] accessory configuration
- 7. Optional Accessories: Furnish with [curtain rod], [shower curtain], [recessed soap dish], [composite corner shelf], [shower slide-bar kit], [EverFab tub-wrap], [shower drain], [18" grab bar], [24" grab bar], [custom grab bar], [folding seat], [T-shaped EverDam]. If applicable, please indicate location of additional accessories on drawing
- 8. Accessory Style: [A0 No Accessories], [Standard Thru-Bolted], [Flanged], [Elite Series], [Anti-Ligature], [Custom]
- 9. Accessory Finish: [A0 No Accessories], [Standard Satin Stainless], [Matte Black], [Polished Stainless] [White], [Custom]

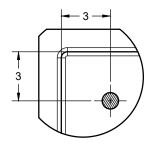


Threshold Details

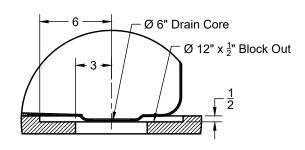


Model number followed with 'LP'

Additional Details



Standard Curtain Rod Location



Subfloor

Drain Block-Out



Standard Threshold Models

Mo	odel Number	Pre-Installed L-Shaped Grab Bar	Pre-Installed 18" Vertical Grab Bar	Pre-Installed Folding Seat	Drain Block Out Required	Accessibility Code Compliance
	S4452A0	No	No	No	No	Adaptable**
	S4452A1	Yes	No	Yes	No	CA Title 24, HUD/FHA
	S4452A3	Yes	Yes	Yes	No	CA Title 24, HUD/FHA

Low Profile Threshold Models

M	odel Number	Pre-Installed L-Shaped Grab Bar	Pre-Installed 18" Vertical Grab Bar	Pre-Installed Folding Seat	Drain Block Out Required	Accessibility Code Compliance
	S4452A0LP	No	No	No	Yes	Adaptable**
	S4452A1LP	Yes	No	Yes	Yes	CA Title 24, HUD/FHA
	S4452A3LP	Yes	Yes	Yes	Yes	CA Title 24, HUD/FHA

^{**}Model is reinforced and capable of meeting California Title 24 accessibility code requirements with proper field-installation of grab bars and seat

Seat Placement (indicated by '-L' or '-R' following model number if applicable)*		
☐ Left Hand	☐ Right Hand	
*Seat placement is determined as if outside the unit looking in. For clarity, a right hand model is shown in all drawings.		
Optional Accessories†		
☐ Curtain Rod	☐ Shower Drain	
☐ Shower Curtain	☐ 18" grab bar	
☐ Recessed Soap Dish	☐ 24" grab bar	
☐ Composite Corner Shelf	☐ Custom grab bar, please specify:	
☐ Shower Slide-Bar Kit	☐ Folding seat	
☐ EverFab Tub-Wrap	☐ T-Shaped EverDam	
Accessory Style	Accessory Finish	
☐ Thu-bolted (Standard)	☐ Satin Stainless (Standard)	
☐ Flanged	☐ Matte Black	
☐ Elite Series	☐ Polished Stainless	
☐ Anti-ligature	White	
☐ Custom, please specify:	Custom, please specify:	

† If applicable, please select accessory style and finish from options above. If custom, please also indicate desired location(s) on drawing.